LED Driver

ADVANCE

by (s) ignify

Xitanium

XI050C105V050CNY1





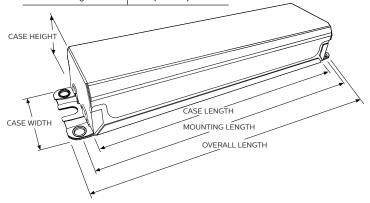
Long-lasting and low maintenance, LED-based light sources are an excellent solution for all lighting applications. For optimal performance, these solutions require reliable drivers matching the long lifetime of the LEDs. **The Advance Xitanium LED Outdoor Driver portfolio** offers a range of products specially designed to operate LED solutions in outdoor applications. These drivers are designed for hard-wired integration into outdoor luminaires for the most rugged applications. They operate to specification under wide temperature and electrical ranges to ensure reliability.

Specifications

Input Voltage (Vrms)	Output Power (W)	Output Voltage (V)	Output Current (A)	Efficiency@ Max Load and 70°C Case	Max. Case Temp. (°C)	Input Current (Arms)	Max. Input Power (W)	Inrush Current (A _{pk} /10%- µs)	THD @ Max. Load	Power Factor @ Max. Load	Surge Protection Common/ Diff (KV)	Weight (Lbs/kgs)	Envir. Protection Rating	Driver Type
120	F0 F	25 - 50	4.05	86	7-	0.51		8/280	<10%	0.05	0.5.00.5	104/050	UL Dry &	Constant
277	52.5	Class 2 Output	1.05	87	75	0.22	61	16/240	<15%	>0.95	2.5/2.5	1.24/0.56	Damp	Current

Enclosure

	In. (mm)
Case Length	5.43 (138.00)
Case Width	2.32 (59.00)
Case Height	1.50 (38.00)
Mounting Length	5.98 (152.00)
Mounting Width	1.69 (42.88)
Overall Length	6.61 (168.00)



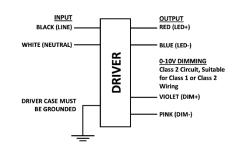
UL Conditions of Acceptability:

Please contact your representative for a copy of the latest UL Conditions of Acceptability (COA).

Warning

- · Install in accordance with national and local electrical codes.
- The field-wiring leads or push-in terminals shall be enclosed.

Wiring Diagram



Input and output use lead-wires.

Lead-wires are 18AWG 105C/600V solid copper per UL1452.

Lead Length outside enclosure: 270 mm (±30mm) on all wires.

Dimming	Dimming Range	Minimum Output Current (A)	Other Comments
0-10V Analog Class 2 Wiring Only	10% ~ 100%	0.105	Dimming source current: 150 µA (±3%)



50W 120-277V 1.05A 0-10V

Electrical Specifications

All the specifications are typical and at 25°C Tcase unless specified otherwise.

Features

- 50,000+ hour lifetime¹
- · Isolated 0-10V dimming
- · New housing with high thermal capability

Benefits

- Enables long life luminaire designs
- Helps to maximize energy savings and allows application specific light levels
- Allows luminaire designs for ambient environments

Application

- Area
- · Roadway
- · Parking garages
- Floodlights
- Advance Xitanium LED Drivers are designed and manufactured to engineering standards correlating to an average life expectancy of 50,000 hours of operation at maximum rated case temperature. Minimum 90% survivals based on MTBF modeling.

Product Data

Order Information				
Order Code	XI050C105V050CNY1			
Full Product Code	XI050C105V050CNY1M (Mid-Pack, 12pcs/Box)			
Full Product Name	XITANIUM 50W 1.05A 0-10V INT-Y			
Line Voltage	120-277Vac_rms			
Line Current	0.51A @ 120V, 0.22A @ 277V			
Line Frequency	50/60Hz			
Min. Mains Voltage Operational	108V			
Max. Mains Voltage Operational	305V			
THD (total)	Refer to graph			
Power Factor (PF)	Refer to graph			
Efficiency	Refer to graph			
Inrush Current	Per NEMA 410			
Lightning Surge Protection	Refer to table			
Output Information				
Output Voltage Range	25V to 50Vdc			
Maximum Open Circuit Voltage	58V			
Output Current (ripple = peak to average / average)	15% max @ max lout @ max Vout (52Vdc) Low frequency (≤120 Hz) content <5%			
Protections	Short Circuit and Open Circuit Protection for LED + and LED -			
Operating Ambient Temp. Range	-40C to +55°C			
Max Case Temperature (Tcase)	75°C			
Features				
Interfaces	0-10V Dimming			
0-10V Dimming Specifications	150μA source current from driver. See dim curve for detail.			
Environment & Approbation				
Environmental Protection Rating	UL dry and damp, Type HL			
Agency Approbations	UL8750, UL1310, UL935			
Electromagnetic Compliance	FCC Title 47 Part 15 Class A			
Isolation	Refer to table			
Audible Noise	<24dB Class A			

50W 120-277V 1.05A 0-10V

Electrical Specifications

All the specifications are typical and at 25°C Tcase unless specified otherwise.

0-10V Dimming Curve:

Dimming source current from the driver: 150µA (±3%) (@ 0<Vdim<8V)

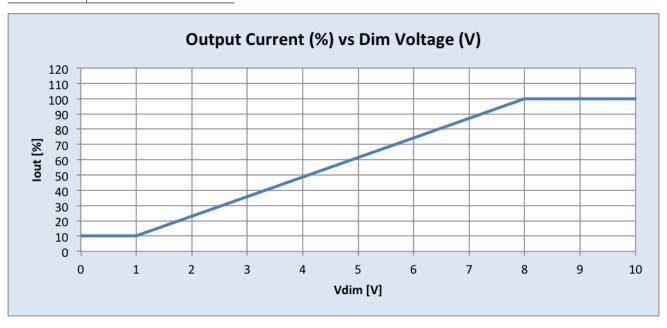
LED Current Tolerance at 1050mA ≤ 5% over temperature and component variations and ≤ 10% at any dim level

Minimum Dim Level: 10% of lout (minimum 105mA)

Maximum output voltage on the dimming wires: 13V

Approved Dimmer List

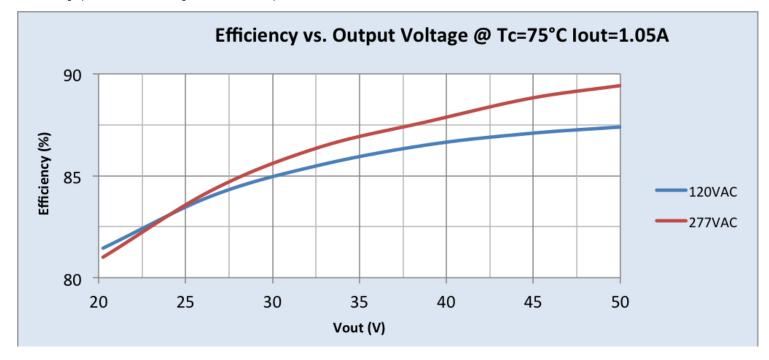
Manufacturer	Manufacturer Part Number		
Lutron	Visit www.lutron.com/ advance for a list of dimmers (Mark VII) that will work with this driver		
Leviton	IllumaTech IP7 series		
Advance	Sunrise - SR1200ZTUNV		



50W 120-277V 1.05A 0-10V

Performance Characteristics

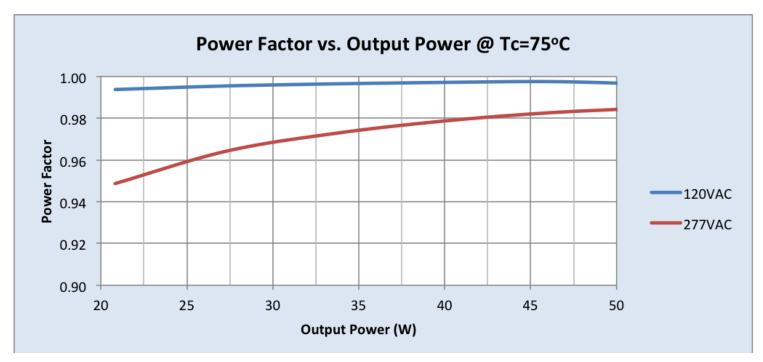
Based on measurements on a typical sample. The accuracy of the measurements is within the tolerance of the measurement instruments. The graphs are meant to be a guideline and not a specification.

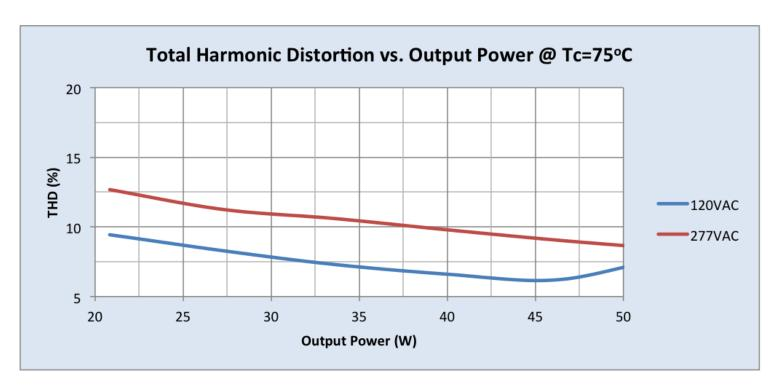


50W 120-277V 1.05A 0-10V

Performance Characteristics

Based on measurements on a typical sample. The accuracy of the measurements is within the tolerance of the measurement instruments. The graphs are meant to be a guideline and not a specification.



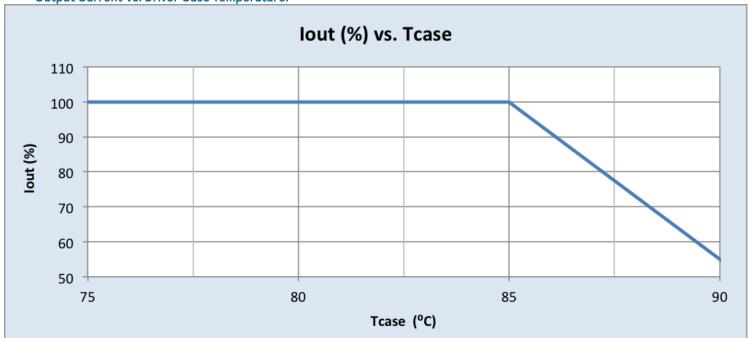


50W 120-277V 1.05A 0-10V

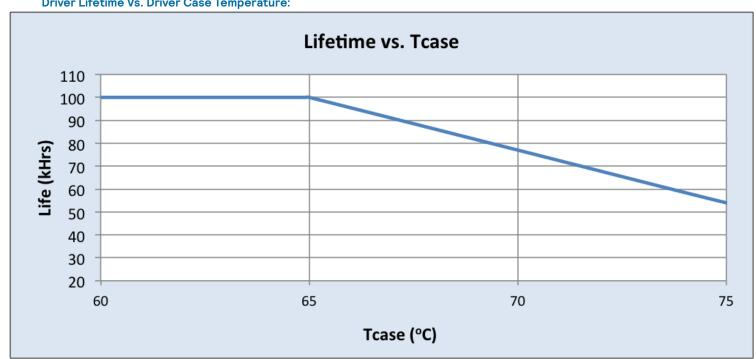
Electrical Specifications

All the specifications are typical and at 25°C Tcase unless specified otherwise.

Output Current Vs. Driver Case Temperature:

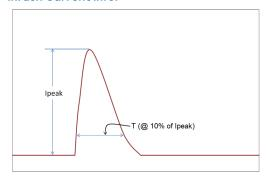


Driver Lifetime Vs. Driver Case Temperature:



50W 120-277V 1.05A 0-10V

Inrush Current Info:



Vin	Ipeak	T (@ 10% of Ipeak)
120 Vrms	8A	280µs
277 Vrms	16A	240µs

Inrush current is measured at peak of the corresponding line voltage, source impedance per NEMA 410.

Lightning Surge Info:

ANSI Surge Type	Differential Mode (L-N)	Common Mode (L-G, N-G, L&N-G)		
1.2/50µs Combination Wave (w/t 2 ₂)	2.5kV	2.5kV		

Isolation:

Isolation	Input	Output	0-10V (Class 1 & 2)	Enclosure
Input	NA	2xU+1kV	2.5KVac	2xU+1kV
Output	2xU+1kV	NA	NA	500V
0-10V (Class 2)	2.5KVac	NA	NA	500V

 $The information\ presented\ in\ this\ document\ is\ not\ intended\ as\ any\ commercial\ offer\ and\ does\ not\ form\ part\ of\ any\ quotation\ or\ contract.$



© 2022 Signify Holding. All rights reserved. The information provided herein is subject to change, without notice. Signify does not give any representation or warranty as to the accuracy or completeness of the information included herein and shall not be liable for any action in reliance thereon. The information presented in this document is not intended as any commercial offer and does not form part of any quotation or contract, unless otherwise agreed by Signify.

Signify North America Corporation 400 Crossing Blvd, Suite 600 Bridgewater, NJ 08807 Telephone: 855-486-2216 Signify Canada Ltd. 281 Hillmount Road, Markham, ON, Canada L6C 2S3 Telephone: 800-668-9008

Il trademarks are owned by Signify Holding or their respective owners.